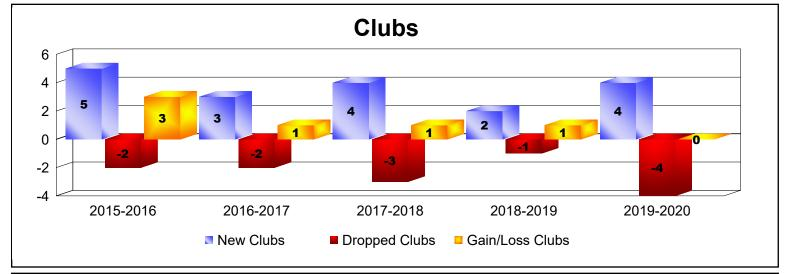
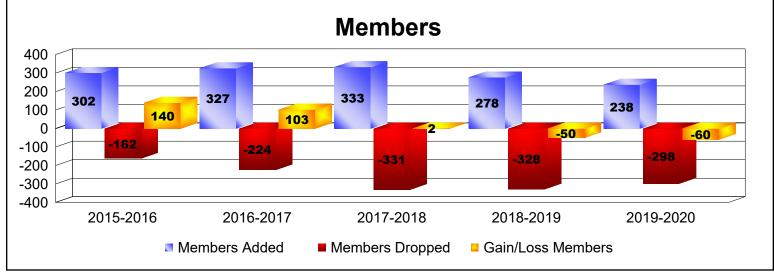
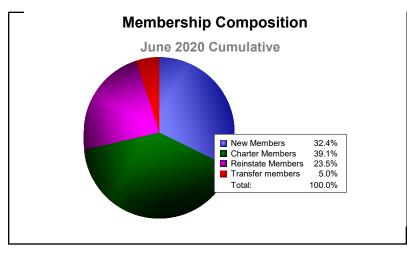
District B 1

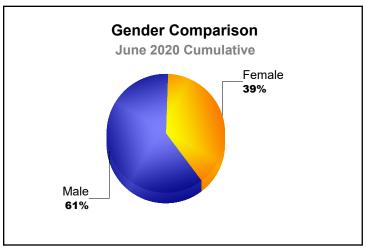
As of June 2020 Cumulative

Year	New Clubs	Dropped Clubs	Gain/ Loss Clubs	New Members	Charter Members	Reinstate Members	Transfer Members	Total Member Added	Total Members Dropped	Gain/ Loss Members
2015-2016	5	-2	3	182	113	4	3	302	-162	140
2016-2017	3	-2	1	215	87	24	1	327	-224	103
2017-2018	4	-3	1	195	106	28	4	333	-331	2
2018-2019	2	-1	1	193	56	22	7	278	-328	-50
2019-2020	4	-4	0	77	93	56	12	238	-298	-60
Average	4	-2	1	172	91	27	5	296	-269	27









MBR0065 Page 1 of 1 7/7/2020 3:47:33AM